

ING: INDOOR PROTOCOL ROUTING FOR GREEN HOME NETWORKS

Bhukya Madhu¹, Vijendar Amgothu², VenkataRathnam ravilla³ Veerender Aerranagula⁴

¹M.Tech (CSE), Jntu Hyd ¹madhu0525@gmail.com ²Research Scholars at OU ²vijendar@gmail.com² ³Research Scholars at GITHAMS ³ venkatarathnamravilla2@gmail.com ⁴M.Tech (CSE) JNTU Hyd ⁴veerender57@gmail.com

ABSTRACT: Because of all the innovations in computer communications and digital consumer device technologies, people have had great interest in researching home networking systems. The home is evolving rapidly into a smart Mesh networked environment. Moreover, the energy consumption of wireless devices and networks gradually increases to represent a significant portion of the operational cost, naturally also causing increased equivalent carbon emissions to the environment. Therefore, reducing the energy consumption by several orders of magnitude compared to the current level has become an important requirement for the design of future green wireless networks. In this paper, we propose an indoor traffic routing algorithm inside green home networks.

Keywords: Autonomic networking, routing, Green communication

I. INTRODUCTION

In recent years, the home environment has seen a rapid increase in usage of network enabled digital technologies that offer new and exciting opportunities to increase the connectivity of devices within the home environment for the purpose of home automation. An example of home networks is given in Figure 1. Wireless Mesh Networks (WMNs) are an emerging technology that could revolutionize the way wireless network access is provided. The interconnection of access points using wireless links exhibits great potential in addressing the last mile connectivity issue in home scenarios. To realize this vision, it is imperative to provide efficient resource management. Resource management encompasses a number of different issues, including routing. Although a profusion of routing mechanisms has been proposed for other wireless networks, the unique characteristics of home mesh networks (e.g., wireless backbone) suggest that it demand a specific solution. In contrast with wired networks, energy consumption may represent an essential constraint in wireless mesh home networks. Sensors as well as small and battery-operated wireless devices have restricted battery lifetime and are most vulnerable to the energy constraints. Energy-related objectives are often at odds with performance related objectives. For example, choosing paths so that the overall de-lay(throughput) is minimized may result in overuse of certain nodes in the net-work and premature exhaustion of their battery. Therefore, energy concerns have to be properly reflected in the definition of routing metrics.

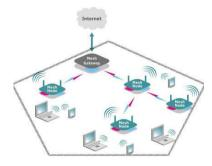


Figure 1: Mesh home network topology

The biggest challenge in home network is the need of better connectivity. A set of Adhoc and Mesh routing protocols have been proposed to ensure the network connectivity. From [1], it can be seen that in

MANETs [2] [3], the most favored research approach is proactive routing; in sensor networks (WSN) [4] both proactive and reactive approaches are equally used; and in mesh networks, routing approaches are mainly reactive or hybrid (Table 1). The choice of a routing technique is made based on the network characteristics with the greatest impact on routing. Building such routing algorithms in mesh home networks poses a significant technical challenge, since the devices are battery operated. The devices need to be energy conserving so that battery life is maximized. The shortest path is the most common criteria adopted by the conventional routing protocols proposed. The problem is that nodes along shortest paths may be used more often and exhaust their batteries faster. The consequence is that the network may become disconnected leaving disparity in the energy, and eventually disconnected sub networks. Therefore, the shortest path is not the most suitable metric to be adopted by a routing decision. Other metrics that take the power constraint into consideration for choosing the appropriate route are more useful in the home network.

In this paper, we propose an energy efficient routing algorithms "ING". It is based on a hybrid routing scheme: a proactive dynamic zone is calculated for load balancing through fuzzy logic scheme. The rest of the home devices are organized through an energy-aware reactive routing scheme, since it less expensive in terms of energy consumption than proactive scheme.

	Routing protocols	Proactive	On- demand	Flat	Hierarchical	Location- aware	Metrics	Mobility
Ad hoc	DSDV	х		х		No	Hops	Yes
	DSR		x	x		No	Hops	Yes
	TORA		×	x		No	Hops	Yes
	CGSR	x			X	No	via CIH	Yes
	Geo Cast	\mathbf{x}			x	Yes	Hops	Yes
	ZRP	x	x		x	No	Hops (zone)	Yes
	DREAM	x		x		Yes	Hops	Yes
	LAR		x	x		Yes	Hops	Yes
	OLSR	x		x		No	Hops	Yes
	AODV		x	x		No	Hops	Yes
	HSR.	x			x	No	via CH	Yes
	FSR.	x		X		No	Hops	Yes
	TBRPF	x		x		No	Hops	Yes
	LANMAR	x			X	No	Hops (zone)	Group
	GPSR.	x		X		Yes	Distance	Yes
WSN	LEACH	x			x	No	Energy	Yes
	PEGASIS		×		x	No	Energy	Yes
	TEEN		x		x	No	Energy	Yes
	SPIN	x		x		No	Energy	No
	Directed Diffusion		X	х		No	Energy	Yes
	TTDD	x			x	Yes	Energy	No
	Random Walk		X	х		No	Energy	No
	Rumor Routing	x	x	x		No	Energy	Limited
WMN	MSR.	x	x	x		No	Proprietary	Yes
	SrcRR		x	x		No	ETT	Not consid-

Table 1: Qualitative Comparison between adhoc, sensors and mesh routing algorithms

II. HYBRID PROTOCOL DESIGN

In our approach, the ING protocol (Indoor routing protocol for Green Home networks) combines both proactive and reactive mechanisms. The network is divided into two regions:

Proactive Region: APs and MNs within an m hop radius of an AP are in the proactive region. All MNs maintain active information about AP in this region through periodic Hello packets sent by AP. Hereafter, we call m as proactive radius. This range determines the AP's discovery scope, called a proactive area. Nodes that are further away have to solicit advertisements reactively instead.

Reactive Region: All MNs more than m hops away from an AP are part of the reactive region, and use a reactive routing protocol to discover routes to an Telangana.can emulate a completely proactive protocol by setting the radii to equal the network diameter. The primary challenge in the design of a hybrid protocol is how

to determine the optimal trade-off between the components of the hybrid. Ideally, a hybrid protocol would achieve fine-grained control over this trade-off, incur low overhead for adaptation and exploit information locality for maximum efficiency. In the next sections, we describe the proactive and the reactive components of SHARP and the analytical model by which it controls this trade-off efficiently.

a) SHARP ROUTING PROTOCOLS:

SHARP is composed of a proactive routing component and a reactive routing component. This section describes the two routing components of SHARP in detail. Proactive Routing Component The SHARP Proactive Routing protocol (SPR) is an efficient protocol engineered with techniques borrowed from different routing algorithms such as Destination Sequenced Distance Vector (DSDV) [22] and Temporally Ordered Routing Algorithm (TORA) [20]. SPR maintains routes to a sin-le destination in each zone. This enables SPR to employ low overhead mechanisms to build and maintain routes and to offer several good properties, including predictable routing overhead, low loss of data packets, and low variance incept inter-arrival time.SPR performs proactive routing by building and maintaining a directed acyclic graph (DAG) rooted at the destination. The DAG is built by employing aconstruction protocolinitiated periodically by the destination once everyreconstructioninterval. The DAG is restricted to nodes within the proactive-zone of the destination. In between reconstruction, it is maintained by an update protocolthatrelies on periodic exchange of updates and local recovery mechanisms to handle link-failures. The construction protocol is used to generate a DAG periodically. The destination node initiates the construction process by generating a Deconstruction packet. This packet carries the zone radius and a sequence number to distinguish the new DAG from the old DAG. Its time-to-live (TTL) field is set to the zone radius and is propagated within the proactive zone by a broadcast. It builds a DAGby assigning aheightto each node. The height is used for routing and corresponds initially to the distance of the nodefrom the destination. A node. After reaching their destination, the half of them selected a new random location with no pause. It's difficult to precisely define metrics to study the impact of energy awareness on network lifetime. However, we retain two metrics that approximately capture notions of network lifetime: number of dead nodes and packet drop rate. We define the network lifetime as the time taken for K% of the home nodes to die due to battery exhaustion. ING is compared to the classical shortest path algorithm "Min-hop".

Protocol functionality of our proposed protocol can be divided into the following different phases:

1) Hello Message Transmission: All APs periodically transmit Hello packets (denoted by HELLO), which only traverse m hops (i.e., inside the proactive region), as defined by.

III. ING ALGORITHM SPECIFICATIONS

3. A fuzzy logic for radius optimization through power constraint

The fuzzy can be used to model any continuous function or system. Figure 3 shows the generalized block diagram of fuzzy system. The advantages of fuzzy logic are:

- · conceptually easy to understand
- flexible
- tolerant of imprecise data
- can model nonlinear functions of arbitrary complexity
- can be built on top of the experience of experts
- can be blended with conventional control techniques
- · based on natural language

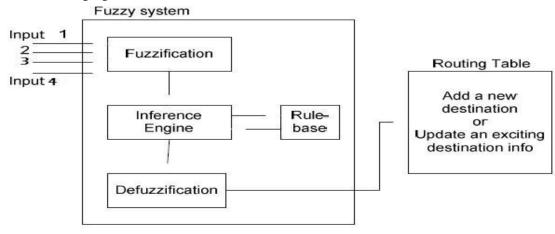


Figure -3: Fuzzy logic system

Fuzzy systems theory or "fuzzy logic" [6] is a linguistic theory that models how we reason with vague rules of thumb and commonsense. The basic unit of fuzzy function approximation is "if then" rules. A fuzzy system is a set of if- then rules that maps input to output. The Fuzzy system used here is a Mamdani type [7] system with four inputs (Buffer occupancy rate, route request rate and Nodes density, Energy constraint) and one output (zone radius).

Fuzzy logic has been applied to problems that are either difficult to tackle mathematically or where the use of fuzzy logic provides improved performance. In this paper, fuzzy logic is used to resolve a multiparameters radius optimization problem. Each Access point needs to optimize its proactive radius depending on its buffer occupancy rate, route request rate and Nodes density in vicinity. An energy constraint is imposed to reduce AP power consumption.

These four decision parameters reflect the network status and nodes conditions. These parameters are updated periodically evry t minutes. The fuzzifier converts the three crisp inputs into suitable linguistic values which are needed by the inference engine.

According to the home domain knowledge, we set three input linguistic variables as: C(Buffer occupancy rate)={High, Medium, Low}={HI, ME, LO}; C(route request rate)={High, Medium, Low}={HI, ME, LO}; C(Nodes density)={More, Medium, Few}={MO, ME, FE}. Figure 4 illustrates the membership functions of the input variables.

The Fuzzy rules have IF-Then structure. The inputs are then combined using the And operator. The following is an example of rules which describe the input output mapping: *IF buffer occupancy is Empty AND the node density is Large AND route request Medium then the zone radius is high:*

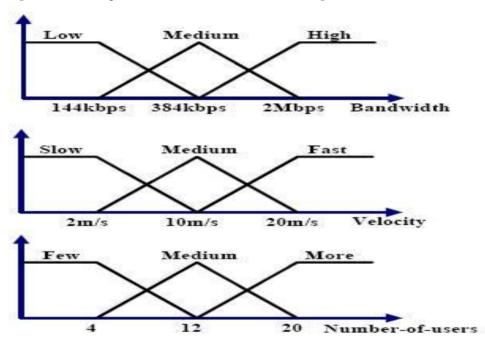


Fig.4. The membership functions of input variables

In this paper, we assume general heterogeneous network architecture as shown in Figure 1. There are two basic entities in the system: mobile nodes (MNs) and access points (APs). We will only focus on AP discovery and path selection in the multichip part of the Mesh architecture.

Increased transmission power means larger transmission range. If the transmission power of a node is too low, then its signal will reach to few neighbors only and its links with those neighbors may have very weak and easy to break. High transmission power of a node will lead to high average number of its neighbors and hence increase the lifetime of its routes. Consequently the following rules are proposed:

R1: If TransPower is high then route must be high

R2: If TransPower is medium then route must be medium R3: If Trans Power is low then route must be low

3.1 ROUTE CALCULATION:

The power-aware routing protocols should consider energy consumption from the viewpoints of both the network and the node levels. From the network point of view, the best route is one that minimizes the total transmission power. On the other hand, from the viewpoint of a node, it is one that avoids the nodes with lower

power. It is difficult to achieve these two objectives simultaneously. In fact, choosing routes with minimum overall energy consumption, there is a possibility that the chosen paths are routed via a specific node which will in turn result in rapid depletion of energy resource of that node. Hence, the residual battery capacity of each node is a more accurate metric to describe the lifetime of each node. However, we note that the selection of a route that maximizes the minimum residual battery capacities of nodes does not guarantee that the total energy consumption of the selected route is minimized. Hence the selected route may consume more power to transmit user traffic from a source to a destination, which will in turn reduce the lifetime of nodes. ING protocol tries to resolve the problem with regards to these two aspects, i.e. finding a minimum energy route that can maximize the network lifetime. The transmission power control approach requires power information such as link costs and node costs. In practice, the following issues need to be addressed: (1) How to obtain accurate power information, (2) how much overhead is associated with the energy aware routing, and (3) How to maintain the minimum energy routes in the presence of mobility.

3.2 TRANSMISSION POWER AND ROUTES:

The routes lifetime used by nodes of ad-hoc network is highly sensitive to the transmission power of those nodes. Transmission power (*TransPower*) is the strength with which the signal is transmitted. In our system, signal power degradation is modeled by the *free space propagation model* [8] which states that the received signal strength is:

$$P_r(d) = \frac{P_t G_t G_r \lambda^2}{(4\pi)^2 d^2 L} \tag{1}$$

where Pr and Pt are the receive and transmit powers (in Watts), Gt and Gr are the transmit and receive antenna gains, d is the transmitter-receiver separation distance, L is a system loss factor (L = 1 in our simulations which indicates no loss in the system hardware), and lambda is the carrier wavelength (in meters) which related to the carrier frequency by:

Where fc is the carrier frequency (in Hertz) and c is the speed of light (3 \times 108 m/s). Assuming a unity gain antenna with a 900 MHz carrier frequency.

$$\lambda = \frac{c}{f_c} \tag{2}$$

To select a path that has minimum total transmission power. A node that requires apath to a distant node broadcast RREQ to all itsneighbours. This process continues at each and every intermediate nodes till the packet reaches to a destination node. The diagram of routing protocol is given below

3.3 ROUTE DISCOVERY:

Our routing algorithm implements two methods for route discovery and calculation. The home administrative manager can decide to execute one of them, depending on the energy policy that user prefers:

 \Box One of the first proposals in energy related routing metrics is to minimize the per packet consumed energy. The rationale of the metric, called Minimal Total Power Routing metric MTPR in [8], is that this way the overall energy consumption is minimized. Singh et al. [10] formalize this idea as follows: let $e_{i,j}$ denote the energy consumed for transferring a packet from node i to the neighboring node j. Then, if the packet has to traverse the path p, including nodes $n_1, ...n_k$, the total energy E required for the packet transfer is:

$$E = \sum_{i=1}^{k-1} e_{n_i, n_{i+1}} \tag{3}$$

ING addresses this issue and implements the transmission power control mechanism with eight selectable options as follows: Option A modifies the header of a route-request packet to include the power used by the sender to transmit the packet. The receiving node uses this information as well as radio power level used to receive the packet to calculate the minimum power required for the successful transmission from the sender to itself. This per hop power information is appended at each intermediate node toward the destination and the destination node informs the source node via the route-reply packet. Then, the source node simply inserts this per hop power information in the data packet header so that all the intermediate nodes as well as the source itself transmit the data packet at the controlled power level.

Option F applies the same power control mechanism on the MAC layer's ACK packets.

Options B, C and D are related to route-cache maintained in the routing algorithm. In Option B, if the source has multiple route candidates in its cache, it calculates the total transmission energy for each possible route based on the power level information obtained via applying Option A and chooses the minimum energy route.

In Option G, low energy routes are dynamically adjusted when the required transmission power changes due to node mobility.

Options E and H allow non-participating nodes to snoop on packet exchange and to suggest the sender a more energy efficient route at the routing and the MAC layer, respectively.

Performance evaluation with simulations in the last scenario with highly mobility, both metrics came quite close to a theoretically predicted average node lifetime (theoretical values are calculated using linear programming). Refining their work in [11], they propose a more general formula:

$$d_{i,j} = e_{i,j}^{x_i} \underline{E}_i^{-x_2} \underline{E}_i^{x_j} \tag{6}$$

Where, x1, x2 and x3 are nonnegative weighting parameters. Simulation evaluation reveals that with reasonable setting of the parameters, the theoretical maximal life-time, the worst-case lifetime, and the transfer reliability can be well approximated.

IV. PERFORMANCE RESULTS:

4.1 SIMULATION FOR RADIUS OPTIMISATION:

Using Fuzzy Logic Toolbox in Mat lab simulator [13], it shows when adopting the same topology as for the next-section test bed that m = 3 can guarantee good performances while the proactive region covers most of the network (Figure 5) and minimize the overall bit error rate in the network (Figure 6).

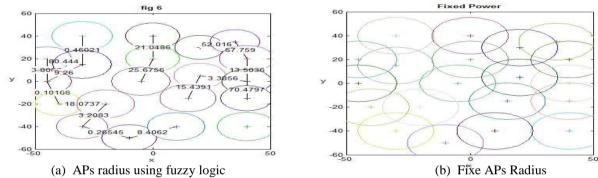


Figure 5: Matlab Simulations for proactive radius optimization

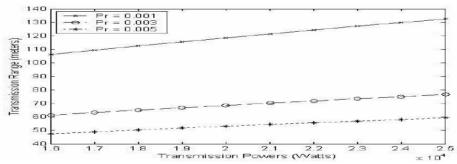


Figure 6: Transmission range under different power constraints

4.2 PROTOTYPE FOR ING PROTOCOL:

Our prototype implementation of *ING* node was implemented as a Linux-2.6.24 kernel module for the Read hat embedded Linux distribution (figure 7). It extends classical AODV protocol for supporting Mesh networks and introduces a new Quos metric for energy aware EA. It implements ING routing between computers equipped with Ethernet or 802.11 devices. The first type of energy saving algorithm was used. A protocol for example could be a language that can be used during communication. Such as, TCP/IP is the protocol suite that allows us this wonderful. A protocol is a language through which computers over a network are able to communicate with each other. A prototype is a system that is undergoing development and is just a raw picture of the final application that is delivered to customers.

4.2.1 Entity Definitions

This section defines the entities for the RWPM schema. All pattern geometry is defined in a Cartesian coordinate system.

4.2.1.1 Pattern Size

A garment size designation is merely an arbitrary name or number for a given compilation of anther optometric measurements. With this designation, the garment will fit someone whose measurements lie within certain range limits of the size measurements. A pattern size entity is represented in terms of an abstract size number (a real number) and optionally, an alternate size (a text string). Size number may be the same as an actual body dimension (e.g., neck Size for men's shirts) or maybe a number that is not the same as the body measurements used to establish the size (e.g., women's dress size). Alternate size may be used to define a size group or to define some body dimensions that are important to the type of garment but not specified in the size number. Size group is used to specify a group which may be based on length (e.g., short, regular, or long), or may be based on proportion (e.g., Junior, Miss, or Woman). Body dimensions may include circumferential designation and longitudinal designation. After reaching their destination, the half of them selected a new random location with no pause. It's difficult to precisely define metrics to study the impact of energy awareness on network lifetime. However, we retain two metrics that approximately capture notions of network lifetime: number of dead nodes and packet drop rate. We define the network lifetime as the time taken for K% of the home nodes to die due to battery exhaustion. ING is compared to the classical shortest path algorithm "Minhop".

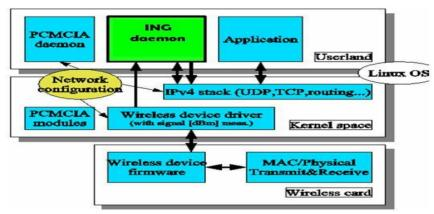


Figure 7: ING implementation in the kernel

The current implementation is a modified version of the AODV implementation [14]. It includes all the basic AODV functionality, including Route Discovery (Route Request and Route Reply messages) and Route Maintenance (Route Error messages). We make this choice because of several reasons: it is a open-source project that supports Mac OS X, Windows 98, 2000, XP, Linux, FreeBSD, OpenBSD and NetBSD. It is available for access points that run Linux like the Linksys WRT54G, Asus Wl500g, Access Cube or Pocket PCs running Familiar Linux, and ships standard on Metrix kits running Metrix Pebble. It can handle multiple interfaces and is extensible with plug-ins. It supports IPv6 and it is actively developed and used by community networks all over the world. We have modified AODV in several ways to support routing according to energyquality metric. These include modifications to Route Discovery and Route Maintenance plus new mechanisms for Metric Maintenance. In brief, the AODV messages are extended to include a 32-bit link-quality metric value for each hop in Source Routes, Route Requests, Route Replies, etc. We do not include a longer description due to space limitations. Our design does not assume that the link-quality metric is symmetric. The experimental data reported in this paper are the results of measurements we have taken on a 15-node wireless test bed. Our test bed is located on one floor of a fairly typical home building, with the nodes placed in different rooms. The nodes are all Dell or Toshiba PCs. Each of these machines has a 2.66GHz Intel Pentium 4 processor with 512MB of memory. They all run Microsoft Linux. The TCP stack included with Linux supports the SACK option by default, and we left it enabled. All of our experiments were conducted over IPv4 using statically assigned addresses. After reaching their destination, the half of them selected a new random location with no pause. It's difficult to precisely define metrics to study the impact of energy awareness on network lifetime. However, we retain two metrics that approximately capture notions of network lifetime: number of dead nodes and packet drop rate. We define the network lifetime as the time taken for K% of the home nodes to die due to battery exhaustion. ING is compared to the classical shortest path algorithm "Min-hop".

Ranges of nodes vary between 10 and 100m. The average duration of the connection is about 1min.

Test bed time is 20 min. Some nodes are mobile (approximately 20%). They selected a random destination within the working area and moved linearly to that location at a speed of 2 m/s (walking speed). After reaching their destination, the half of them selected a new random location with no pause. It's difficult to precisely define metrics to study the impact of energy awareness on network lifetime. However, we retain two metrics that approximately capture notions of network lifetime: number of dead nodes and packet drop rate. We define the network lifetime as the time taken for K% of the home nodes to die due to battery exhaustion. ING is compared to the classical shortest path algorithm "Min-hop".

Energy model has three states where energy is consumed: transmitting, receiving and idle state. Every node starts with initial value which is the level of energy defined by the battery at the beginning of the Tested. It also has transmitting power (TXpower), receiving power (RXpower) and idle power parameters required by the node's physical layer. Initial energy level is decremented for transmission and reception of packets by TXpower and RXpower. When energy level in a node becomes zero, the node shutdown and is considered as a dead node. After reaching their destination, the half of them selected a new random location with no pause. It's difficult to precisely define metrics to study the impact of energy awareness on network lifetime. However, we retain two metrics that approximately capture notions of network lifetime: number of dead nodes and packet drop rate. We define the network lifetime as the time taken for K% of the home nodes to die due to battery exhaustion. ING is compared to the classical shortest path algorithm "Min-hop".

After reaching their destination, the half of them selected a new random location with no pause. It's difficult to precisely define metrics to study the impact of energy awareness on network lifetime. However, we retain two metrics that approximately capture notions of network lifetime: number of dead nodes and packet drop rate. We define the network lifetime as the time taken for K% of the home nodes to die due to battery exhaustion. ING is compared to the classical shortest path algorithm "Min-hop". After reaching their destination, the half of them selected a new random location with no pause. It's difficult to precisely define metrics to study the impact of energy awareness on network lifetime. However, we retain two metrics that approximately capture notions of network lifetime: number of dead nodes and packet drop rate. We define the network lifetime as the time taken for K% of the home nodes to die due to battery exhaustion. ING is compared to the classical shortest path algorithm "Min-hop".

After reaching their destination, the half of them selected a new random location with no pause. It's difficult to precisely define metrics to study the impact of energy awareness on network lifetime. However, we retain two metrics that approximately capture notions of network lifetime: number of dead nodes and packet drop rate. We define the network lifetime as the time taken for K% of the home nodes to die due to battery exhaustion. ING is compared to the classical shortest path algorithm "Min-hop". to Route Discovery and Route Maintenance plus new mechanisms for Metric Maintenance. In brief, the AODV messages are extended to include a 32-bit link-quality metric value for each hop in Source Routes, Route Requests, Route Replies, *etc.* We do not include a longer description due to space limitations. Our design does not assume that the link-quality metric is symmetric. The experimental data reported in this paper are the results of measurements we have taken on a 15-node wireless test bed. Our test bed is located on one floor of a fairly typical home building, with the nodes placed in different rooms. The nodes are all Dell or Toshiba PCs. Each of these machines has a 2.66GHz Intel Pentium 4 processor with 512MB of memory. They all run Microsoft Linux. The TCP stack included with Linux supports the SACK option by default, and we left it enabled. All of our experiments were conducted over IPv4 using statically assigned addresses. After reaching their destination, the half of them selected a new random location with no pause.

As shown in Figure 8, ING protocol can deliver 20% to 30% more packets than classical shortest path algorithm because it takes into consideration the nodes' residual energy when routing packets. It extends by consequence the robustness of the network against nodes failures (confirmed throw Figure 9). We can clearly see that it improves the performance of the ING protocol by giving more precision to the estimation of nodes energy depletion by decreasing packets drop.

After reaching their destination, the half of them selected a new random location with no pause. It's difficult to precisely define metrics to study the impact of energy awareness on network lifetime. However, we retain two metrics that approximately capture notions of network lifetime: number of dead nodes and packet drop rate. We define the network lifetime as the time taken for K% of the home nodes to die due to battery exhaustion. ING is compared to the classical shortest path algorithm "Min-hop".to Route Discovery and Route Maintenance plus new mechanisms for Metric Maintenance. In brief, the AODV messages are extended to include a 32-bit link-quality metric value for each hop in Source Routes, Route Requests, Route Replies, *etc.* We do not include a longer description due to space limitations. Our design does not assume that the link-quality metric is symmetric. The experimental data reported in this paper are the results of measurements we have taken on a 15-node wireless test bed. Our test bed is located on one floor of a fairly typical home building, with the nodes placed in different rooms. The nodes are all Dell or Toshiba PCs. Each of these machines has a 2.66GHz Intel Pentium 4 processor with 512MB of memory. They all run Microsoft Linux. The TCP stack included with

Linux supports the SACK option by default, and we left it enabled. All of our experiments were conducted over IPv4 using statically assigned addresses. After reaching their destination, the half of them selected a new random location with no pause.

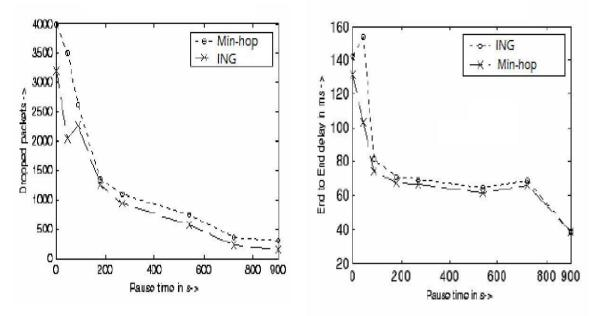


Figure 8: Packet drop rat

Figure 9: End to end delay

V. CONCLUSION

Although establishing correct and efficient routes is an important design issue in new home networks, a more challenging goal is to provide energy efficient routes because wireless devices operation time is the most critical limiting factor. In this paper, we proposed an energy saving routing protocol adapted for Green home network. ING schema is fully distributed protocol that doesn't need any pre-knowledge of the network. We have shown through simulations and test-bed the efficiency of our proposal. Future work will focus on adding security to the home routing algorithm through distributed ciphering.

REFERENCES

- [1] S. Waharte, R. Boothbay, Y.Iraqi and B. Ishibashi, Routing Protocols in Wireless Mesh Networks: Challenges and Design Considerations, Journal of Multimedia Tools Applications, 2008, pp. 285-303
- [2] Draves R, Padhye J, Zill B, "Comparison of routing metrics for static multi-hop wireless networks". Conference on Applications, Technologies, Architectures, and Protocols for Computer Communications 2006
- [3] R. Goyal, Divyanshu and Manoj Mishra, "Quality of Service Provisioning in MANET Using a Cross-Layer Approach for Routing"; International journal of computer networks and communication (IJCNC), Vol 3, N.3, 2011
- [4] Jiang Q, Manivannan D Routing protocols for sensor networks. Consumer Communications and Networking Conference, (2010, January)
- [5] D. B. Johnson, D. A. Maltz, Y. Hu, et J. G. Jetcheva. The Dynamic Source Routing Protocol for Mobile Ad Hoc Networks (DSR). Feb 2002. IETF Internet Draft.
- [6] J.J Buckley, E. Eslami, "An introduction to fuzzy logic and fuzzy sets", Book, Physica-Verlag, Wurzburg, 2002.
- [7] Y.F.Wong, W.C.Wong, "A fuzzy decision based routing protocol for mobile ad hoc networks", 10th International Conference on Network 2002, pp 317-322.
- [8] Ravi Bukya, Ravi Kumar Bukya"Dual-Bridge DC-DC Converter: A New TopologyOf No Dead time DC-DC Converters" on IJMER 5th Publication 2015
- [9] T. S. Rappaport, "Wireless Communications: Principles & Practice," Ch.3, pp. 70-74, Prentice Hall, 1996
- [10] K. Scott and N. Bambos. Routing and channel assignment for low power transmission in PCS. In ICUPC '96, vol. 2, pp. 498–502, 1996
- [11] S. Singh, M. Woo, and C. Raghavendra. Power-aware routing in mobile ad hoc net-works. In The Fourth Annual ACM/IEEE International Conference on Mobile Com-puting and Networking, pp. 181–190, 1998.
- [12] J. Chang and L. Tassiulas. Maximum lifetime routing in wireless sensor networks. In Proceedings of 37th Annual Allerton Conference on Communication, Control, and Computing, Monticello, IL, September 1999
- [13] 39. J. Chang and L. Tassels. Energy conserving routing in wireless ad-hoc networks. Proceedings of INFOCOM, Israel, March 2000.
- [14] Matalb, www.mathworks.fr Com-putting and Networking, pp. 181–190, 1998.

Bhukya Madhu received her B.Tech and M.Tech degrees from Ramappa Institute of Engineering College Warangal, T.S., India and JNTU Hyderabad, T.S, India respectively, all in Computer Science Engineering, Currently, he is an Student, T.S., India.

Veejendar Amgoth. Received his B.Tech. and M.Tech. from JNTU Hyderabad, India respectively, all in ComputerEngineering. Currently, he is research Scholar at OU, Telangana., India. His major research interests include operational System Protection and Security system, network controls, computer devices, Artificial Intelligence & Wavelet techniques applications to network computing Systems.

Venkata Rathnam Ravella Received his B.Tech.and M.Tech. from Githam University Guntur, India respectively, all in Computer Engineering. Currently, he is research Scholar at OU, Telangana., India. His major research interests include operational System Protection and Security system, network controls, computer devices, Artificial Intelligence & Wavelet techniques applications to network computing Systems.

Veerendar Aerranagula. Received his B.Tech. and M.Tech. from JNTU hyderabad, India respectively, all in Electrical Engineering. Currently, he is research Scholar at OU, Telangana., India. His major research interests include operational System Protection and Security system, network controls, computer devices, Artificial Intelligence & Wavelet techniques applications to network computing Systems.